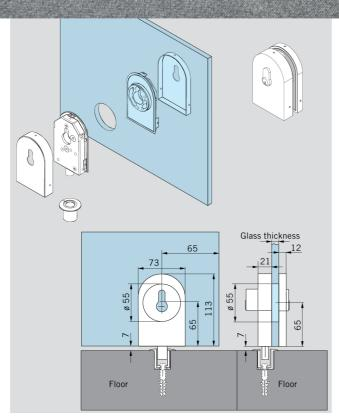
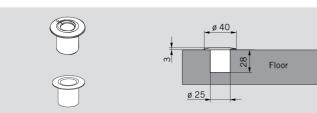
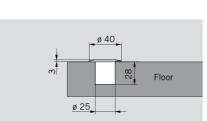


## DORMA Manet Concept Upright Patch Lock







Corner lock

for  $8-12\ \text{mm}$  glass, Art. No. 21.448

Corner lock

with profile cylinder rose

on inside

Art. No. 21.449 for 8 - 12 mm glass

Dead lock for KABA

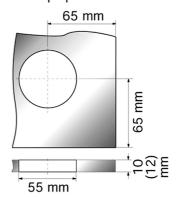
with rose on inside

for 8 – 12 mm glass Art. No. 21.450

Profile cylinder

for corner lock Art. No. 14.206

## Glass preparation

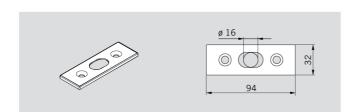


**Eccentric bushing** 

Art. No. 05.194 for corner lock

Bushing,

Art. No. 00.110 plastics



Strike plate Art. No. 05.190